

Asil Arabian Breeders Alliance

Desert Origin Asil Arabian Database User Guide

Welcome to the User Guide for one of the most exciting opportunities for preserving the Asil Arabian horses, dwindling in numbers globally.

Follow the steps in the guide in order to learn how to access and utilize the Database. There are photographs and explanations we have included to make the experience seamless.

We have advanced search options. One can search for horses through sire, dam, strain, and country of origin, etc.



A Few Notable Points

- > The Desert Origin Asil Database has the capability of hosting video and photo galleries on any horse entered. The pedigree shows duplications of paternal and maternal lines, as well strains, and offspring.
- At this time, if you find yourself without an option to get back to a page you were on, use your Device's page back directive. You may have to re-enter the horse's name to pull up the pedigree in order to proceed.
- This Database has been designed to catalogue Asil Arabians ONLY. All horses entered in this Database found not to meet the criteria for being Asil will be marked NON-ASIL on their pedigree until they are deleted. The NON-ASIL demarcation will also populate on progeny.
- Only Database Administrators have access to deleting horses, photos, and video. If you need something deleted, on the Pedigree Page, there is a button for REPORT ERROR AND UPDATES. Follow the prompts to report the error or what you need deleted, and an Administrator will address your concerns. This said, PLEASE be diligent to avoid multiple duplications of the same horse. This is easily avoidable, and we deeply appreciate your time and attention.

THANK YOU FOR JOINING THE GLOBAL PRESERVATION EFFORT OF THE ASIL ARABIAN

Creating Login Credentials

After entering the website (www.asilarabianbreedersalliance.com), choose the DATABASE LOGIN tab. You will be required to register your email address and a password. This will create your login credentials for using the Database.

There is no charge for using the Database.



Sign-up or Login

As soon as you have clicked the menu tab for DATABASE LOGIN, a Sign-up/Log-in page will populate. You can sign-up if it is your first time or choose Log In if you have already created your free account. These credentials will open the Database page on the website. Please note if you have previously logged in, you will remain logged in unless you log out. You also have access to your Member Pages from the Home

Page Member Bar drop down menu

Sign Up Already a member? Log In f Sign up with Facebook G Sign up with Google Sign up with email Join this site's community. Read more

Asil Atabian Breeders' Alliance

HOME DATABASE REGISTRY EDUCATION & COMMUNITY PATRONS CONTACT

Profile

My Subscriptions

HOA

My Wallet

ESI

ASII


My Account


DA

Log Out

After You Have Logged-In

The page for the Database will open, and you will see the page in full. If you scroll to the bottom of the page, click to GO TO DATABASE NOW to search or add Asil Arabian horses from all over the world.



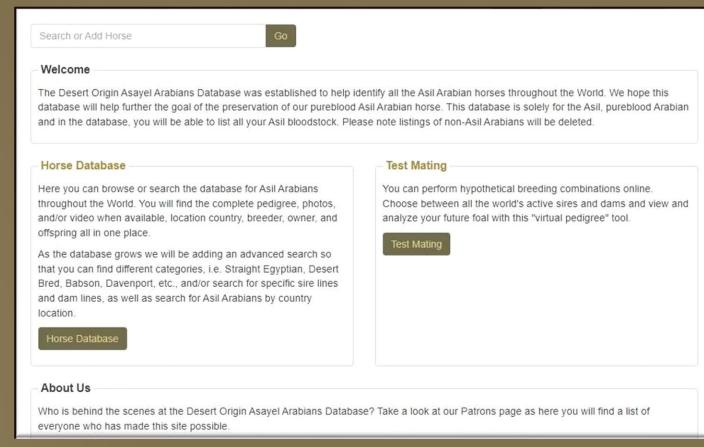


Welcome to the Database!

The top of the page features the logo for the Database and when you scroll down, you will see the search bar to search or add a horse.

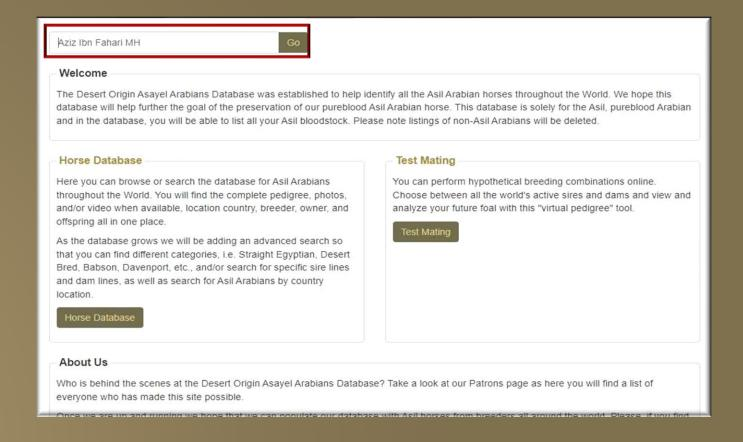


AS LONG AS YOU ARE INSIDE THE DATABASE, YOU MAY NEED TO USE YOUR DEVICE'S AUTOBACK OPTION OR RE-ENTER THE HORSE'S NAME TO CONTINUE WITH YOUR PEDIGREE



How to Search the Database for an Asil Arabian

For the purposes of this example, we will search for AZIZ IBN FAHARI MH and follow the path. Type the name in the search box, the click Go.



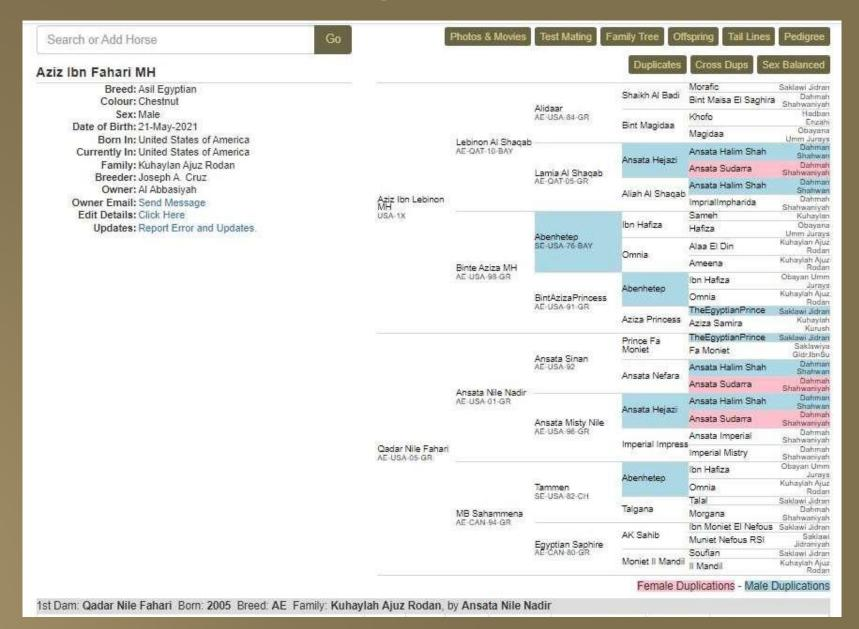
What You Will See If the Asil Arabian is Already in the Database

If a horse has been entered, you will see the horse listed. You can click on the horse's name to see their pedigree, photos, videos and anything else which has been uploaded to this horse's file in the Database. Click the correct horse from the list.



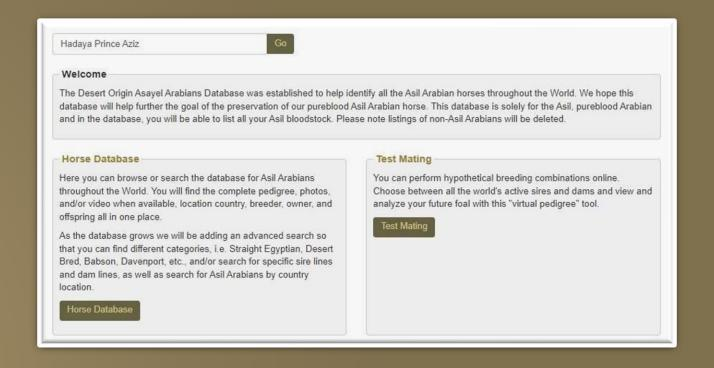


A Pedigree Example

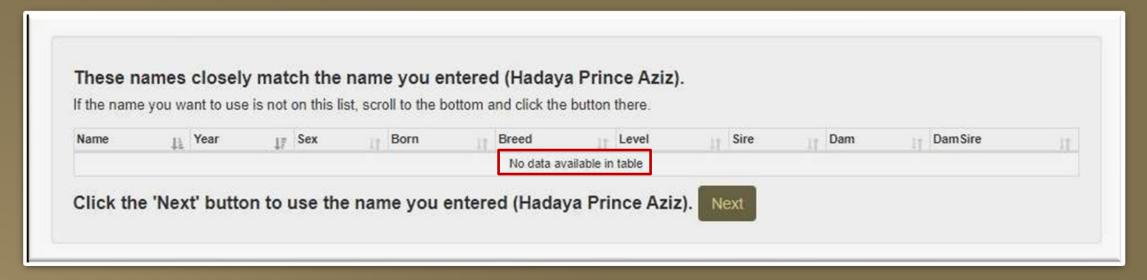


How to Add a New Asil Arabian to the Database

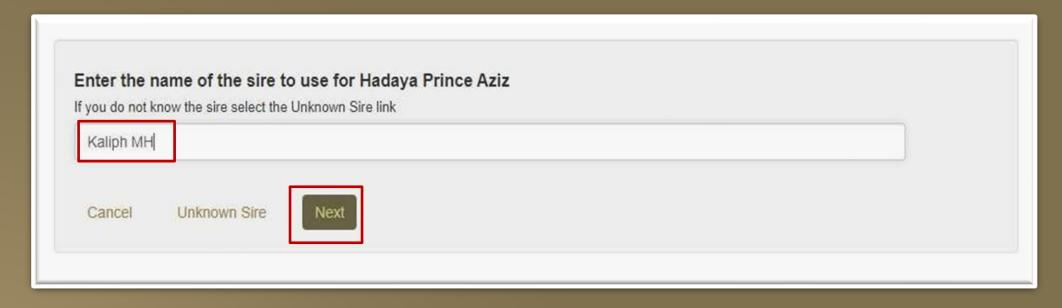
This will look familiar from searching for a horse already in the database. To ADD a horse, the horse MUST BE ASIL. All entries are validated and will be marked NON-ASIL if they are found not to meet the criteria of being considered Asil, until they are deleted. Enter the name of the Asil Arabian you wish to add to the Database. Click Go. For the Purposes of illustrating adding a horse, we will use HADAYA PRINCE AZIZ.



First, confirm the horse is not listed, then choose Next to add a new Asil Arabian to the Database!



The following prompt will be to enter the Sire. After clicking Next, a similar prompt will appear to enter the Dam



First verify the Sire has not been entered previously, which would be illustrated in a list below the horse's name you entered. If your Sire or Dam doesn't populate on a list, CLICK NEXT to continue adding to your pedigree.

Please note how the search will populate horses already entered in the Database. From here to add a horse which correctly matches in your pedigree as the sire or dam, you can click the individual horse.

These names closely match the name you entered (Kaliph MH).

Please select the correct horse from the list. If the name you want to use is not on this list, scroll to the bottom and click the Next button.

Name Year Sex Born Breed Level Sire Dam DamSire CompSort

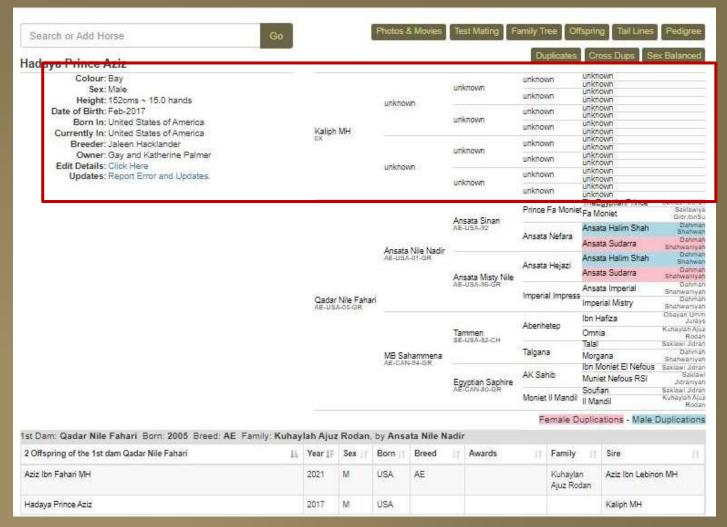
If your stallion (Kaliph MH) is not on the list? Click Next to continue with him as new stallion

OR, if you still do not see the horse you require, click Next and be prompted to enter the information. In this example for the dam, you will see a horse was entered twice, be sure you choose the right horse. On your Pedigree Page there is a link REPORT ERROR AND UPDATES. Use this link to report duplications, needed deletions, and other errors



Following entering the Sire and Dam, begin filling in all the data on the Asil Arabian you are adding to the Desert Origin Asil Arabian Database

Sport Prefix Born Sire Na Dam Breed Colour Sex Sex	ruffs Soy aligh MH adar Nile Fahar solar Soleci a presed	Month	~	Year			
Born D Stre Ka Dam Qu Breed S Colour S Sex S	sigh MH adar Nile Faha select a presed	of (2006)					
Sire Ka Dam Cu Breed S Colour S Sex S	aligh MH edar Nile Fahar islact a peace islact a colour	of (2006)					
Dam Greed 5 Colour S	odar Nile Faha leiscl a bread leiscl a colour	- 10 10 5 1 la	,				
Breed 5 Colour 5 Sex 5	ielect a breed lexect a colour	- 10 10 5 1 la	,				
Colour S	iexict a colour		`	,			
Sex S				Select a bread			
	and a sex	Select a colour					
Height in cm & Handa s	Market or State		,	,			
	Select height 🗸			,			
Born In S	Select a country						
Currently In s	ielect a country		,				
Awarde ^-	eards						
Family Number Fa	amily Number						
udbook Registration Number	fa Number						
Breeder Br	rooder						
Owner	wher						
Owner's Email	wher Email						
add	it after you h		entry b	for this horse you can by clicking on the Add page.			

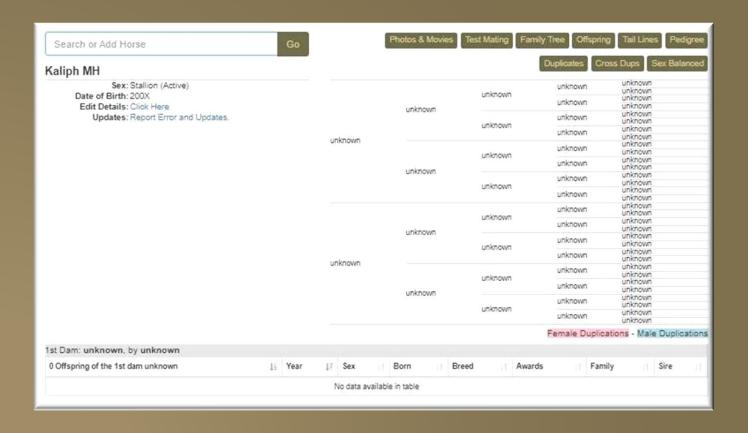


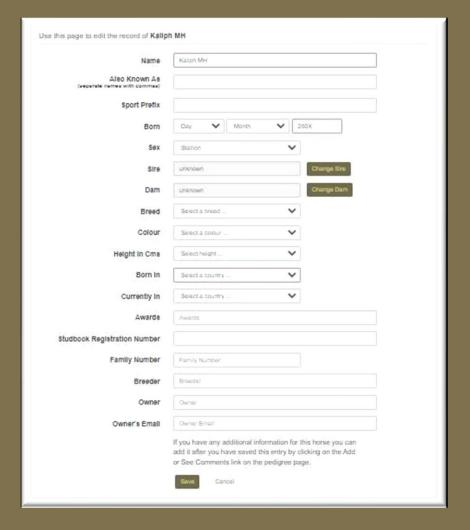
In this example, the Sire had not been entered.

Once the individual's data is complete, the pedigree page appears, and we can see the Sire's data isn't present.

There is an Edit Details Section, Click Here.

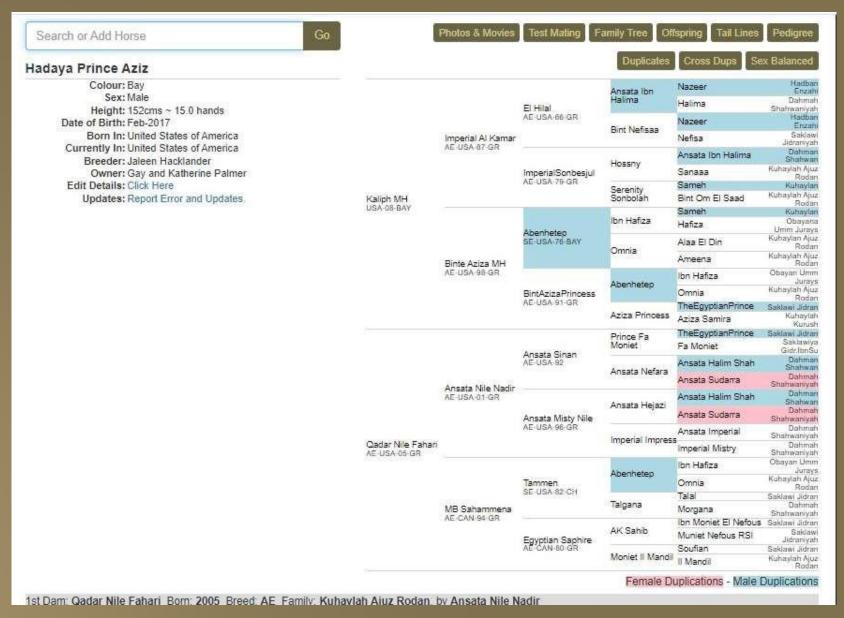
Continue Choosing to Edit Details, Until the Pedigree is Complete







An Example of a Basic Pedigree from Scratch





THANK YOU FOR YOUR SUPPORT AND ASSISTANCE DOCUMENTING OUR WORLDS' REMAINING ASIL ARABIAN HORSES

